
ADVANCED CONVERSION TECHNOLOGY Power Solutions that Perform & Protect

DC-DC MIL-COTS PRODUCT # SW2511008-15-01

12–36 VDC Input Voltage **15 VDC** Output Voltage

1020 W Output Power **1** # of Outputs



PRODUCT DESCRIPTION

This DC-DC power supply is designed to perform and protect in harsh, military environments. It is environmentally sealed to meet IP67 when mated with connectors and cable assemblies. It is compact in size, weighing approximately 13 lb, and is convection cooled. It is designed to meet the input power requirements of MIL-STD-1275E. This power supply is built for performance and tested for reliability. Custom output voltages are available.

ENVIRONMENT

Designed to meet MIL-STD-810

TEMPERATURE

-40°C to +71°C operating, -40°C to +85°C non-operating



HUMIDITY

Up to 100% condensing with sealed mating connectors and cable assemblies attached



VIBRATION

Designed to meet MIL-STD-202G, Method 201



SHOCK

Designed to meet MIL-STD-202G, Method 213, Test Condition J

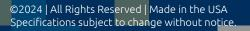
(EMI

Designed to meet MIL-STD-461G, CE102

FEATURES

- Single output of 15 V up to 1020 W
- 12-36 VDC input
- Designed to meet MIL-STD-1275E
- Efficiency up to 96%
- Output current maximum of 68 A
- Ripple ≤ 240 mVp-p
- Regulation 5%, line and load
- Non-isolated
- See derating details on page 3





2001 Fulling Mill Road | Middletown, PA 17057 717.939.2300 | CAGE: 60642 **ACTPower.com** | <mark>in</mark>

/ 06.2024_R1

Power Solutions that Perform & Protect CONVERSION **TECHNOLOGY**

DC-DC MIL-COTS PRODUCT # SW2511008-15-01

MECHANICAL INFORMATION

15.05" (L) x 7.24" (W) x 2.75" (H) Max

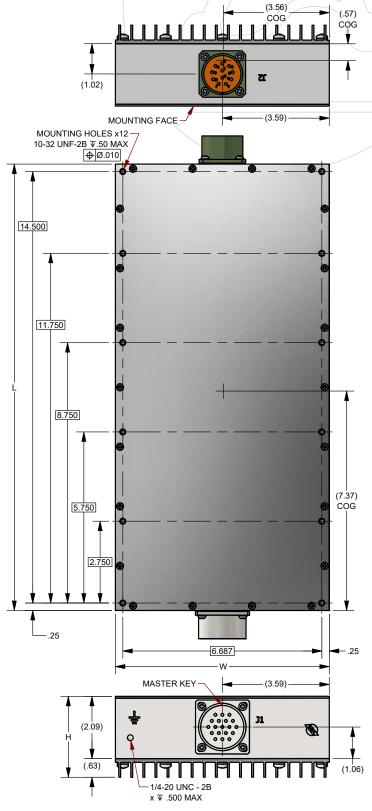
ADVANCED

- Approx. 13 lb
- Clear Iridite, Chemically filmed in accordance with MIL-DTL-5541, Type 2, Class 1A
- Environmentally sealed to meet IP67 when mated with connectors and cable assemblies
- Alternative connector finishes may be available—contact us to learn more

CONNECTORS

J1 Input: D38999/20WJ19PN					
PIN	DESCRIPTION				
А	N/C				
В	V _{IN} RTN				
С	V _{IN} RTN				
D	V _{IN} RTN				
E	V _{IN} RTN				
F	V _{IN} RTN				
G	N/C				
н	+ V _{IN}				
J	+ V _{IN}				
К	+ V _{IN}				
L	+ V _{IN}				
м	+ V _{IN}				
N	+ V _{IN}				
Р	V _{IN} RTN				
R	V _{IN} RTN				
S	V _{IN} RTN				
Т	+ V _{IN}				
U	+ V _{IN}				
V	N/C				
Suggested Mate: D38999/26WJ19SN					

J2 Output: D38999/20WG11SN				
PIN	DESCRIPTION			
А	+ V _{OUT}			
В	+ V _{OUT}			
С	+ V _{OUT}			
D	+ V _{OUT}			
E	V _{OUT} RTN			
F	V _{OUT} RTN			
G	V _{OUT} RTN			
Н	V _{out} RTN			
J	V _{OUT} RTN			
К	+ V _{OUT}			
L	N/C			
Suggested Mate: D38999/26WG11PN				





©2024 | All Rights Reserved | Made in the USA Specifications subject to change without notice 2001 Fulling Mill Road | Middletown, PA 17057 717.939.2300 | CAGE: 60642 ACTPower.com | in

/ 06.2024_R1

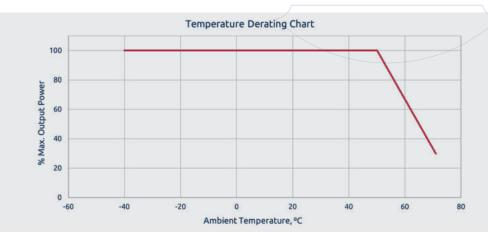
ADVANCED CONVERSION TECHNOLOGY Power Solutions that Perform & Protect

DC-DC MIL-COTS PRODUCT # SW2511008-15-01

DERATING

NOTES

 Output performance is derated linearly from 0% at 50°C to 30% at 71°C



COOLING

Natural convection cooling. See "Derating Chart" above for additional information.

ISOLATION & PROTECTIONS

ISOLATION

- Non-isolated input/output
- Isolated input/chassis and output/chassis

PROTECTION

Reverse polarity, overtemperature, short circuit, and overvoltage with auto recovery





2001 Fulling Mill Road | Middletown, PA 17057 717.939.2300 | CAGE: 60642 **ACTPower.com | in**

©2024 | All Rights Reserved | Made in the USA Specifications subject to change without notice. V 06.2024_R1







MAKE IT A MOTS

The right power solution helps keep equipment functioning properly in the field. MOTS, or Modified Off-The-Shelf, power supplies are adapted, ruggedized, and designed to meet the unique demands of your application.

The fast, budget-friendly answer for meeting your environmental requirements —ask us about making this power supply a MOTS.

SW2511008 SERIES SELECTOR GUIDE

ACT Product #	V _{IN} (VDC)	# of Outputs	Vout (VDC)	Output Power (W)	Heatsink
SW2511008-12	12 to 36	1	12	960	Ν
SW2511008-12-01	12 to 36	1	12	960	Y
SW2511008-15	12 to 36	1	15	1200	Ν
SW2511008-15-01	12 to 36	1	15	1020	Y
SW2511008-16	12 to 36	1	16	1280	Ν
SW2511008-16-01	12 to 36	1	16	1020	Y
SW2511008-18	12 to 36	1	18	1440	Ν
SW2511008-18-01	12 to 36	1	18	1430	Y
SW2511008-22	12 to 36	1	22	1760	Ν
SW2511008-22-01	12 to 36	1	22	1680	Y
SW2511008-24	12 to 36	1	24	1920	Ν
SW2511008-24-01	12 to 36	1	24	2000	Y
SW2511008-26	12 to 36	1	26	2000	Ν
SW2511008-26-01	12 to 36	1	26	2000	Y
SW2511008-28	12 to 36	1	28	2000	Ν
SW2511008-28-01	12 to 36	1	28	2000	Y
SW2511008-32	12 to 36	1	32	2000	Ν
SW2511008-32-01	12 to 36	1	32	2000	Y

CONTACT US

©2024 | All Rights Res<mark>erved |</mark> Made in the USA Specifications subject to change without no<mark>tice.</mark> 2001 Fulling Mill Road | Middletown, PA 17057 717.939.2300 | CAGE: 60642 **ACTPower.com** | <mark>in</mark>

/ 06.2024_R1